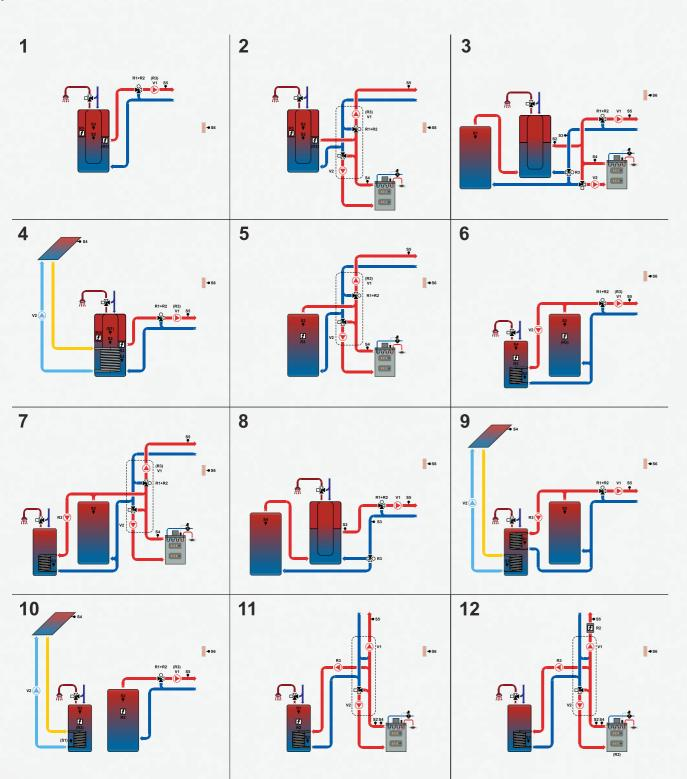
Hydraulic Variants







A solid-fuel boiler (fire) can be connected even to those variants where it is not depicted. In such a case, its circulation pump will not be controlled by the controller but will be switched either by the boiler or by a thermostat.

The dashed lines in Variants 2, 5, 7, 11 mark the load units that contain circulation pumps, a thermostatic mixing valve or also an actuated 3-way mixing valve that are being prepared for market launch as assembled insulated CSE TSV Load Units.



v1.0-08/2019

TRS6 K Weather Compensation Controller



Energy-saving solutions www.regulus.eu

WEATHER COMPENSATION CONTROLLERS

TRS6 K Weather Compensation Controller

TRS6 K Controller enables to control a heating circuit, DHW heating and automatic operation of solar thermal systems, solid-fuel boilers, auxiliary electric and gas-fired heat sources. It contains a pair of PWM outputs for control of high-efficiency pumps, 3 relay outputs and 6 inputs for temperature sensors. It can be connected to a CAN bus and utilized for example together with a °Caleon Room Unit.

Code: 16821

Main Features

- depiction of graphics and texts on a backlit display
- simple viewing of the current measurement values
- statistics and system monitoring by means of statistical graphics
- extensive setting menus with explanations
- menu block can be activated to prevent unintentional setting changes
- · resetting to previously selected values or factory settings

Technical Data

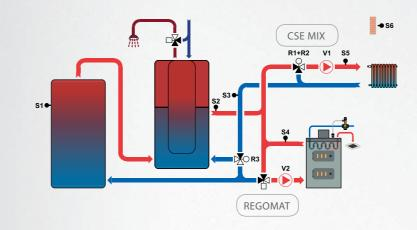
VOLTAGE	230 V
CONSUMPTION	0.5-2.5 W
IP RATING	IP 40
PROTECTION CLASS by EN61140 ED.2	II
OPERATING TEMPERATURE	0 to 40 °C
FUSE	T 2A / 250 V slow-blow
CLASS OF CONTROLLER	VI
CONTRIBUTION TO SEASONAL SPACE HEATING ENERGY EFFICIENCY	5%

Equipped with

- 3 mechanical output relays
- 2 outputs, 0-10V or PWM
- 6 inputs for temperature sensors
- 5 Pt1000 temperature sensors (1 outdoor, 4 sheath mounted) CAN bus

Application Examples

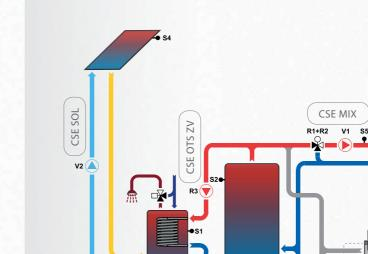
A system with a solid-fuel boiler, combination thermal store (DUO/HSK), a mixed heating circuit and return preheating from another thermal store (variant 3).



CSE MIX (G or W PWM) – insulated pump station with a circulation pump and a heating circuit mixing valve. **REGOMAT E (G or W PWM)** - insulated load unit with a circulation pump and a solid-fuel boiler thermostatic valve.

- S6

A solar thermal system for DHW heating, a thermal store with heat transfer to a hot water storage tank, a mixed heating circuit (variant 9).



CSE MIX (G or W PWM) – insulated pump station with a circulation pump and a heating circuit mixing valve. CSE OTS ZV (G or W) – insulated pump station with a circulation pump, non-return valve and two ball valves. CSE SOL - insulated solar pump station.

Control Options

Variant	Solid-fuel boiler (fire)	Solat thermal system	DHW heating	After- heating	Heat exchange	Return preheating	Heating circuit
2	\checkmark		\checkmark	\checkmark			\checkmark
7, 11, 12	\checkmark		\checkmark		\checkmark		\checkmark
5	\checkmark			\checkmark			\checkmark
3	\checkmark					\checkmark	\checkmark
4, 10		\checkmark	\checkmark	\checkmark			\checkmark
9		\checkmark	\checkmark		\checkmark		\checkmark
1			\checkmark	\checkmark			\checkmark
6			\checkmark	\checkmark	\checkmark		\checkmark
8			\checkmark			\checkmark	\checkmark
13,14							\checkmark

Accessories

Room sensor - Code 16167 RC21 Room Unit - Code 9788 RC Caleon Room Unit - Code 17150







Connections:				
S1	Thermal store temperature for preheating			
S2	Temperature in combination thermal store bottom part			
S3	Heating circuit return temperature			
S4	Solid-fuel boiler flow			
S5	Heating circuit temperature			
S6	Outdoor temperature			
V1	PWM signal for heating circuit circulation pump			
V2	PWM signal for solid-fuel boiler circulation pump			
R1	Heating circuit mixing valve - opening			
R2	Heating circuit mixing valve - closing			
R3	Return preheating valve			

Connections: S1 Temperature in HW storage tank – upper part, heat transfer S2 Temperature in thermal store S3 Temperature in HW storage tank – lower part, solar heat S4 Temperature in solar collectors S5 Heating circuit temperature S6 Outdoor temperature V1 PWM signal for heating circuit circulation pump PWM signal for solar thermal system circulation pump V2 R1 Heating circuit mixing valve - opening R2 Heating circuit mixing valve - closing R3 Heat transfer circulation pump

Weather Compensation Controller

Energy-saving solutions