E-mail: sales@regulus.eu

Web: www.regulus.eu



DATA SHEET

RegulusHBOX 212 CTC 3/3 Indoor Unit with DHW Heating



Main Features	
Application	Space heating and continuous DHW heating by a CTC inverter heat pump (600 series) with hydraulic flow balancing in a HSK combination thermal store. The unit is intended for heating systems with one or multiple heating circuits fitted with own circulation pump(s). A solar thermal system or another heat source can be connected to the unit using optional accessories.
Description	 Basic elements of RegulusHBOX indoor unit IR RegulusHBOX Controller with remote access from a computer or a mobile app. Control unit with graphical display, English menu, that can be used as a room unit (two-wire connection). HSK combination thermal store of 210 I total volume, divided by a tight separating partition in the ratio 49 I (heating), 140 I (DHW heating), 21 I (stainless-steel heat exchanger). DHW heating in a stainless-steel heat exchanger, 6 sqm. 12 kW heating elements, switched in 2 kW steps (max. output can be limited in the controller menu). Three-way zone ball valve for heat pump switching between space and DHW heating. 12 I expansion vessel for heating system. Waste pipe from safety valves incl. siphon. Electric wiring incl. terminal block for easy connection of a heat pump and other accessories incl. basic element protection. Heating water temperature and pressure sensor, DHW temperature sensor.
	 Enclosed accessories Heating system safety group incl. air vent valve, 3 bar safety valve, pressure gauge and T-piece for topping up heating water / connecting a supplementary expansion vessel for case when the integrated 12 l expansion vessel is not sufficient. Safety kit for a cold water pipe incl. check valve, 8 bar safety valve, pressure gauge, T-piece for connecting an expansion vessel/recirculation and T-piece for topping up heating water. Outdoor temperature sensor. Pump station for heat pump circuit with Wilo Para 25/8 iPWM1 circulation pump. Ball valve w. filter & magnet. 2 I DHW expansion vessel.
Interface	Integrated web server for remote management, accessible either via LAN, or remotely via Internet over Regulusroute service; website is optimized for mobile devices. Integrated control unit with display and 6 keys, with a temperature&humidity sensor; the unit can be moved to interior and used as a room control unit.
Working fluid	Water, antifreeze fluid for heat pumps and heating systems (heat pump circuit), water (DHW heat exchanger).
Installation	The unit is designed for installation with a CTC inverter heat pump (600 series). When installed with one heating circuit, the pump station installs directly on RegulusHBOX. For installations with multiple heating circuits, a manifold shall be used. When used with a CTC EcoPart ground-source heat pump, it is necessary to remove the circulation pump from the heat pump and replace it by a pump replacement piece (code 17391). RegulusHBOX is designed for indoor installation only.
Code	20026

Tel.: +420 241 765 191



RegulusHBOX 212 CTC 3/3 Indoor Unit with DHW Heating

Accessories (not included in supply)	
CSE2 F MIX pump station for a mixed heating circuit	for codes see the Catalogue
CSE2 F pump station for an unmixed heating circuit	for codes see the Catalogue
CSE TV pump station for DHW recirculation, with a connection kit for RegulusHBOX indoor unit	code 20276
Expansion vessel for larger heating systems where the 12 I expansion vessel integrated in RegulusHBOX is not sufficient	for codes see the Catalogue
Blind plug and frame for RegulusHBOX, for installations where the control unit is used as a room unit	code 18248
Solar module for connection of a solar thermal system (kit with a plate heat exchanger, circulation pump, and connecting piping)	code 20031

Technical Data	
Total tank volume	210
Total fluid volume in tank	189 l
Fluid volume above the separating metal sheet	140 l
Fluid volume below the separating metal sheet	49
Fluid volume in DHW heat exchanger	21
DHW heat exchanger surface area	6 m ²
Fluid working temperature	5–90 °C
Max. working pressure – heating system	3 bar
Min. working pressure – heating system	0.5 bar
Max. working pressure – DHW	8 bar
Ambient temperature	5–40 °C
Max. relative humidity	80 %, non condensing
Safety valve set pressure – heating system	3 bar
Safety valve set pressure – DHW	8 bar
Safety valves seat cross section	132 mm ²
Safety valve discharge coefficient	0.3
3-way valve actuator run time	15 s
Heat loss	160 W
Total weight without water	148 kg
Total weight with water	360 kg
Overall dimensions (W x H x D)	595 x 1725 x 650 mm
Tipping height (without pump stations and safety groups connected)	1790 mm

Electric Data	
Power supply	3/N/PE ~ 400 / 230 V 50 Hz
Max. cross section of power cable	4 mm ² (stranded) / 6 mm ² (solid)
Nominal power input	12.2 kW (without a heat pump connected)
Heating elements	2 x 6 kW (3 x 2 kW - each 230 V)
IP rating	IP20
Circuit breaker for heat pump	B16A 3p
Circuit breaker for measurement and control	B6A 1p

Tel.: +420 241 765 191

Fax: +420 241 763 976

E-mail: sales@regulus.eu Web: www.regulus.eu



RegulusHBOX 212 CTC 3/3 Indoor Unit with DHW Heating

Connectivity, Memory Card	
Ethernet 100 Mbit/s	2x
USB for connecting an optional WiFi USB adapter	1x
RS485 for connecting a heat pump	1x
CIB	1x
TCL2	1x
Micro SD memory card	1x

Inputs & Outputs for Optional Accessories					
6x relay output	230 V/5A (K4, K5, DO24–DO27)				
3x PWM output	24 V DC (AO0, AO1, PWM3)				
4x analog output	0-10 V (AO2-AO5)				
1x input for Ripple control	230-400 V AC (HDO)				
1x input for reverse iPWM signal from circulation pumps	A/DI16				
13x input for Pt1000 temperature sensors*)	measurement range -90 to 400 °C (A/DI0-A/DI13 a A/DI20)				

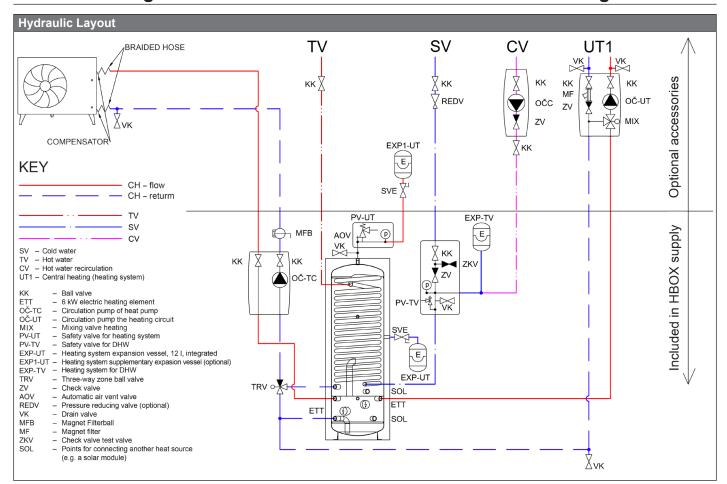
^{*)} The inputs can be also used as binary potential-free inputs for connecting e.g. immediate recirculation switch or a HRV boost switch etc.

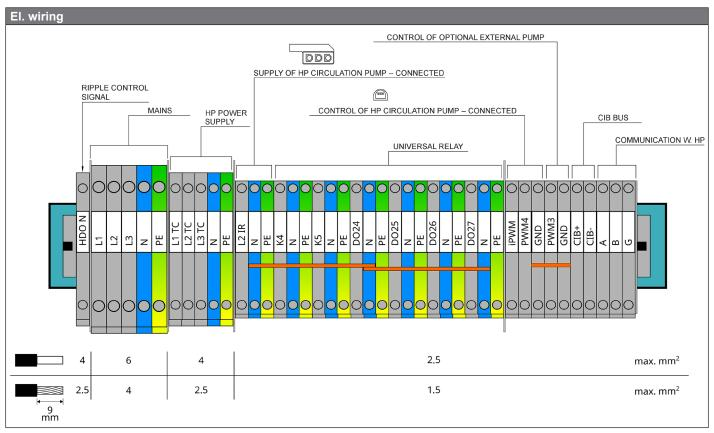
Volume of supplied DHW (he	eated from 10 °C to 40) °C)					
Heated volume		entire			entire		
Backup heating		10 kW			no backup heating		
Flow rate [l/min]	8	12	20	8	12	20	
Temperature in tank		60 °C			60 °C		
Hot water volume [I]	362	250	185	170	163	110	
Temperature in tank		50 °C			50 °C		
Hot water volume [I]	156	128	87	114	82	64	

Tel.: +420 241 765 191



RegulusHBOX 212 CTC 3/3 Indoor Unit with DHW Heating





Tel.: +420 241 765 191

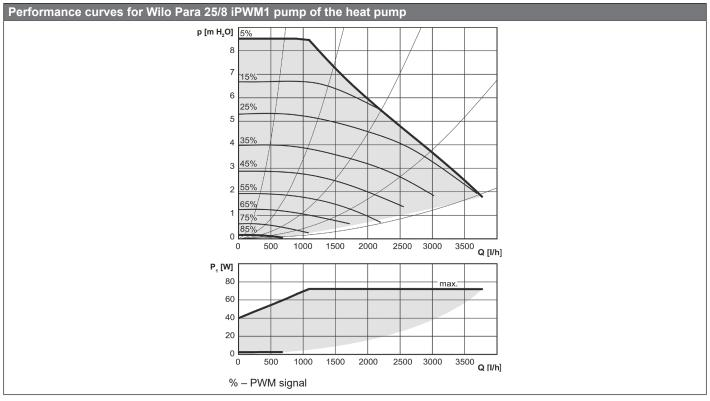
E-mail: sales@regulus.eu

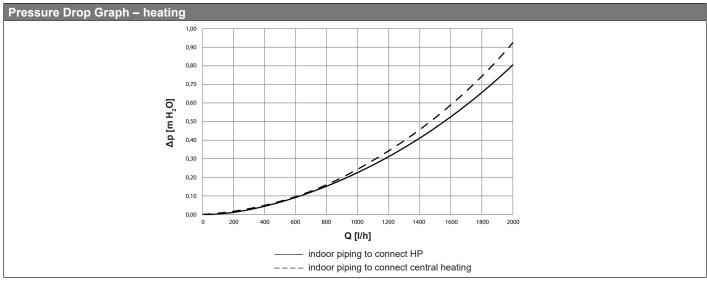
Web: www.regulus.eu

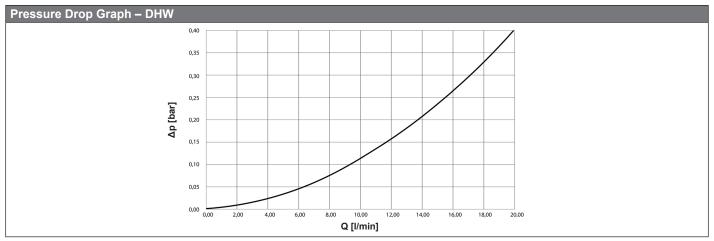


DATA SHEET

RegulusHBOX 212 CTC 3/3 Indoor Unit with DHW Heating



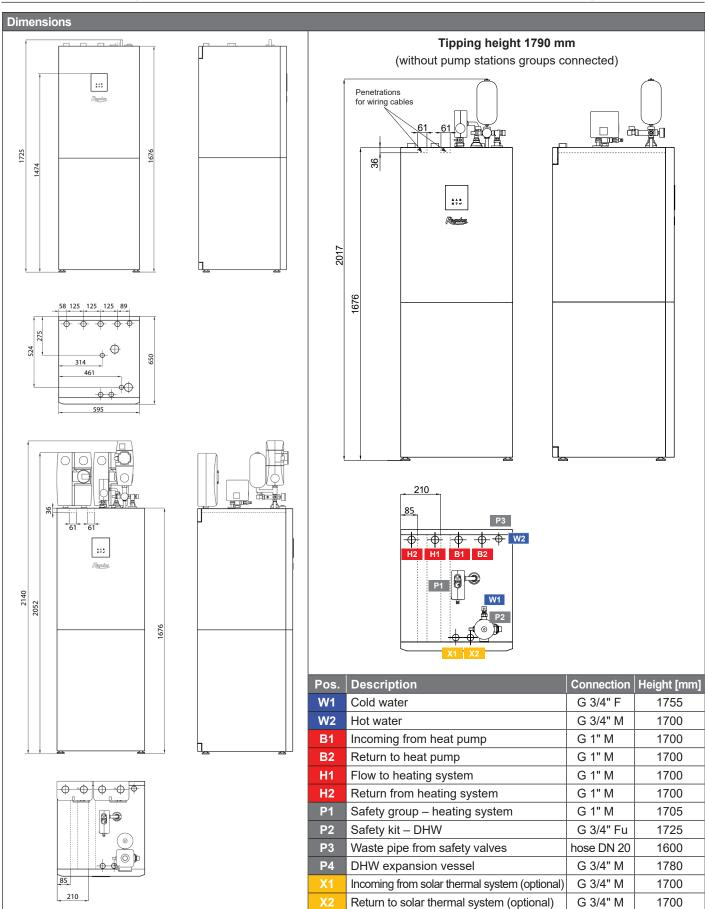




Tel.: +420 241 765 191



RegulusHBOX 212 CTC 3/3 Indoor Unit with DHW Heating



Tel.: +420 241 765 191