




ELECTRIC HEATING ELEMENTS







- for thermal stores
- for hot water storage tanks
- for electric boilers





CONTENTS

4 - 8 G 1/2" ELECTRIC HEATING ELEMENTS

for heated towel rails



10 - 11 G 6/4" ELECTRIC HEATING ELEMENTS

for thermal stores and hot water storage tanks



12 - 19 G 6/4" ELECTRIC HEATING ELEMENTS WITH THERMOSTATS

for thermal stores and hot water storage tanks



20 M 48X2 ELECTRIC HEATING ELEMENTS

for electric boilers



22 - 23 OVERVIEW OF HEATING ELEMENTS, APPLICATION

24 TAILOR-MADE ELECTRIC HEATING ELEMENTS

G 1/2" ELECTRIC HEATING ELEMENTS with plug

Output: 200 - 1350 W Application: heated towel rails



Z-ZT Electric Heating Elements

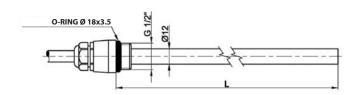
Resistance heating elements intended for heating of static or flowing water, antifreeze fluid or thermal oil in heated towel rails.

They are designed to be installed in any position except for vertical with el. cable upwards. The power supply spiral cable is fitted with Uni Schuko plug.

For room temperature control, the heating elements can be switched on/off by TZ33 or TZT63 plug-in thermostats.

These heating elements are not equipped with a room thermostat.

DIMENSIONS, MODELS



TECHNICAL DATA

HEATING ELEMENT stainless steel AISI A304
CONNECTION G 1/2" M
HEATING ELEMENT BODY chrome plated brass
POWER SUPPLY 230 V 50 Hz
EL. WIRING 1/N/PE AC 230V
IP RATING IP 44
PROTECTION CLASS BY
EN 61140 ed.2

OPERATING THERMOSTAT fixed setting, automat. reset

SWITCH-OFF TEMP. $80 \pm 5 \,^{\circ}\text{C}$ SWITCH-ON TEMP. $35 \pm 15 \,^{\circ}\text{C}$ **SAFETY THERMOSTAT** fixed setting, no reset SWITCHING TEMP. $110 + 0/-5 \,^{\circ}\text{C}$

POWER CABLE

CROSS SECTION $3 \times 0.75 \text{ mm}^2$ LENGTH 3 mCABLE GLAND Pg9

MODEL		Z-ZT 200	Z-ZT 300	Z-ZT 400	Z-ZT 500	Z-ZT 600	Z-ZT 700	Z-ZT 800	Z-ZT 900	Z-ZT 1000	Z-ZT 1200	Z-ZT 1350
NOMINAL OUTPUT	W	200	300	400	500	600	700	800	900	1000	1200	1350
NOMINAL CURRENT	Α	0.9	1.3	1.8	2.2	2.6	3.0	3.5	3.9	4.4	5.2	5.9
ELEMENT LENGTH (L) ± 5 mm	mm	318	395	435	535	585	685	735	835	885	1045	1135
CODE		11950	7145	7146	7585	7586	7587	7147	7148	7590	7591	8402

ACCESSORIES

G1/2" T-piece, FFM, to install a heating element into a radiator in a hot-water heating system - **code: 7926**



TZ33 Plug-in Thermostat - code: 6295



The heating element is switched on/off to keep the room temperature at the value set by the rotating knob.

The desired temperature is set by rotating the thermostat control knob.

TZT63 Plug-in Thermostat - code: 8269



Thermostat with 2 control modes:

- current heating element switched on/off to keep the room temperature at the set value
- timer when switched on, the element keeps heating for the set period (15 min. to 5 hours). Room temperature is then shown on the display together with countdown time to switch off.

G 1/2" ELECTRIC HEATING ELEMENTS with plug&switch

Output: 300 - 1350 W Application: heated towel rails



Z-ZTV Electric Heating Elements

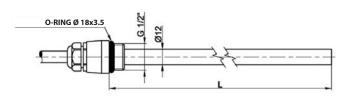
Resistance heating elements intended for heating of static or flowing water, antifreeze fluid or thermal oil in heated towel rails.

They are designed to be installed in any position except for vertical with el. cable upwards. The power supply spiral cable is fitted with Uni Schuko plug with switch.

For room temperature control, the heating elements can be switched on/off by TZ33 or TZT63 plug-in thermostats.

These heating elements are not equipped with a room thermostat.

DIMENSIONS, MODELS



TECHNICAL DATA

HEATING ELEMENT

CONNECTION

HEATING ELEMENT BODY

POWER SUPPLY

EL. WIRING

IP RATING

PROTECTION CLASS BY
EN 61140 ed.2

stainless steel AISI A304

G 1/2" M

chrome plated brass

1/N/PE AC 230V

IP 44

IP 44

OPERATING THERMOSTAT fixed setting, automat. reset SWITCH-OFF TEMP. 80 \pm 5 °C SWITCH-ON TEMP. 35 \pm 15 °C

SAFETY THERMOSTAT fixed setting, no reset

110 +0/-5 °C

POWER CABLE

SWITCHING TEMP.

CROSS SECTION $3 \times 0.75 \text{ mm}^2$ LENGTH 3 m CABLE GLAND Pg9

MODEL		Z-ZTV 300	Z-ZTV 400	Z-ZTV 500	Z-ZTV 600	Z-ZTV 700	Z-ZTV 800	Z-ZTV 900	Z-ZTV 1000	Z-ZTV 1200	Z-ZTV 1350
NOMINAL OUTPUT	W	300	400	500	600	700	800	900	1000	1200	1350
NOMINAL CURRENT	Α	1.3	1.8	2.2	2.6	3.0	3.5	3.9	4.4	5.2	5.9
ELEMENT LENGTH (L) ± 5 mm	mm	395	435	535	585	685	735	835	885	1045	1135
CODE		13426	13427	13428	13429	13430	13431	13432	13433	13434	13435

ACCESSORIES

G1/2" T-piece, FFM, to install a heating element into a radiator in a hot-water heating system - **code: 7926**



TZ33 Plug-in Thermostat - code: 6295



The heating element is switched on/off to keep the room temperature at the value set by the rotating knob.

The desired temperature is set by rotating the thermostat control knob.

TZT63 Plug-in Thermostat - code: 8269



Thermostat with 2 control modes:

- current heating element switched on/off to keep the room temperature at the set value
- timer when switched on, the element keeps heating for the set period (15 min. to 5 hours). Room temperature is then shown on the display together with countdown time to switch off.

G 1/2" ELECTRIC HEATING ELEMENTS with plug-in thermostat and T-piece





Output: 300 - 1350 W Application: heated towel rails

Z-SKVT Electric Heating Elements

Resistance heating elements intended for heating of static or flowing water, antifreeze fluid or thermal oil in heated towel rails.

They are designed to be installed in any position except for vertical with el. cable upwards. The power supply spiral cable is fitted with Uni Schuko plug.

These heating elements come in a kit with a TZT33 plug-in thermostat and a G 1/2" FFM T-piece, for installation into a heated towel rail connected in a traditional hot-water heating circuit.



The heating element is switched on/ off to keep the room temperature at the value set by the rotating knob.

The desired temperature is set by rotating the thermostat control knob.

TECHNICAL DATA

ADJUSTMENT RANGE

HEATING ELEMENT stainless steel AISI A304
CONNECTION G 1/2" M
HEATING ELEMENT BODY chrome plated brass
POWER SUPPLY 230 V 50 Hz
EL. WIRING 1/N/PE AC 230V
IP RATING IP 44
PROTECTION CLASS BY
EN 61140 ed.2

OPERATING THERMOSTAT fixed setting, automat. reset SWITCH-OFF TEMP. 80 \pm 5 °C SWITCH-ON TEMP. 35 \pm 15 °C

SAFETY THERMOSTAT fixed setting, no reset SWITCHING TEMP. 110 +0/-5 °C

ROOM THERMOSTAT analog

SPST CONTACT 16 A

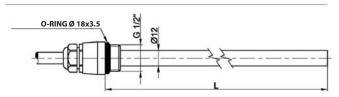
TEMPERATURE 5 - 35 °C

TEMPERATURE
ADJUSTMENT METHOD
SWITCHING DIFFERENCE
rotating knob
0,5 °C

SWITCHING DIFFERENCE 0,5 °C
IP RATING IP 20
POWER CABLE

CROSS SECTION 3× 0.75 mm²
LENGTH 3 m
CABLE GLAND Pg9

DIMENSIONS, MODELS



MODEL		Z-SKVT 300	Z-SKVT 400	Z-SKVT 500	Z-SKVT 600	Z-SKVT 700	Z-SKVT 800	Z-SKVT 900	Z-SKVT 1000	Z-SKVT 1200	Z-SKVT 1350
NOMINAL OUTPUT	W	300	400	500	600	700	800	900	1000	1200	1350
NOMINAL CURRENT	Α	1.3	1.8	2.2	2.6	3.0	3.5	3.9	4.4	5.2	5.9
ELEMENT LENGTH (L) ± 5 mm	mm	395	435	535	585	685	735	835	885	1045	1135
CODE		7573	7574	7575	7576	7577	7578	7579	7580	7581	8597

G 1/2" ELECTRIC HEATING ELEMENTS with plug-in thermostat with timer and T-piece



Output: 300 - 900 W
Application: heated towel rails

Z-SKVT-T Electric Heating Elements

Resistance heating elements intended for heating of static or flowing water, antifreeze fluid or thermal oil in heated towel rails.

They are designed to be installed in any position except for vertical with el. cable upwards. The power supply spiral cable is fitted with Uni Schuko plug.

These heating elements come in a kit with a TZT 63 plugin thermostat and a G 1/2" FFM T-piece, for installation into a heated towel rail connected in a traditional hot-water heating circuit.

The heating element is switched on/off to keep the room temperature at the value set by the



rotating knob. In the timer mode, the element heats during the preset time (15 min. to 5 hours). LCD display shows the room temperature and countdown time to switching off.

TECHNICAL DATA

CROSS SECTION

CABLE GLAND

LENGTH

HEATING ELEMENT

CONNECTION

HEATING ELEMENT BODY

POWER SUPPLY

EL. WIRING

IP RATING

PROTECTION CLASS BY
EN 61140 ed.2

stainless steel AISI A304

G 1/2" M

chrome plated brass

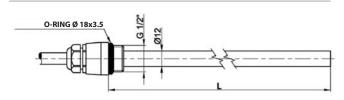
230 V 50 Hz

1/N/PE AC 230V

IP 44

OPERATING THERMOSTAT	fixed setting, automat. reset
SWITCH-OFF TEMP.	80 ± 5 °C
SWITCH-ON TEMP.	35 ± 15 °C
SAFETY THERMOSTAT	fixed setting, no reset
SWITCHING TEMP.	110 +0/-5 °C
ROOM THERMOSTAT	analog
SPST CONTACT	16 A
TEMPERATURE ADJUSTMENT RANGE	5 - 35 °C
TEMPERATURE ADJUSTMENT METHOD	keys
SWITCHING DIFFERENCE	0,5 °C
TIMER ADJUSTMENT RANGE	15 min 5 hours, in 15min. steps
IP RATING	IP 20
POWER CABLE	

DIMENSIONS, MODELS



MODEL		Z-SKVT-T 300	Z-SKVT-T 400	Z-SKVT-T 500	Z-SKVT-T 600	Z-SKVT-T 700	Z-SKVT-T 800	Z-SKVT-T 900	Z-SKVT-T 1000	Z-SKVT-T 1200	Z-SKVT-T 1350
NOMINAL OUTPUT	W	300	400	500	600	700	800	900	1000	1200	1350
NOMINAL CURRENT	Α	1.3	1.8	2.2	2.6	3.0	3.5	3.9	4.4	5.2	5.9
ELEMENT LENGTH (L) ± 5 mm	mm	395	435	535	585	685	735	835	885	1045	1135
CODE		8841	8842	8843	8844	8845	8846	8847	8848	8849	8850

3× 0.75 mm²

 $3 \, \mathrm{m}$

Pg9

G 1/2" ELECTRIC HEATING ELEMENTS with thermostat

Output: 300 - 900 W Application: heated towel rails



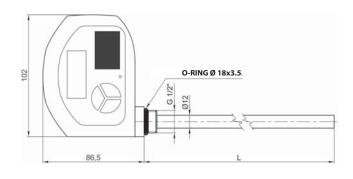
TT-TNTW Electric Heating Elements

Resistance heating elements intended for heating of static or flowing water, antifreeze fluid or thermal oil in heated towel rails.

They are designed to be installed in any position except for vertical with el. cable upwards. They can be power supplied either by a cable wired to a terminal box or through an electric plug (not included in supply).

These elements are fitted with a white thermostat with display and timer. In a current mode the heating element is switched on/off depending on the desired and actual room temperatures.

DIMENSIONS, MODELS



TECHNICAL DATA

HEATING ELEMENT stainless steel AISI A304
CONNECTION G 1/2" M
HEATING ELEMENT BODY chrome plated brass
POWER SUPPLY 230 V 50 Hz
EL. WIRING 1/N/PE AC 230V
IP RATING IP 44
PROTECTION CLASS BY
EN 61140 ed.2

ROOM THERMOSTAT

SPST CONTACT
TEMPERATURE
ADJUSTMENT RANGE
TEMPERATURE
ADJUSTMENT METHOD

current, antifrost protection, timer 15 min. – 5 hours

electronic

6 A

5 - 35 °C

keys

OPERATING THERMOSTAT fixed setting, automat. reset

SWITCH-OFF TEMP. $80 \pm 5 \,^{\circ}\text{C}$ SWITCH-ON TEMP. $35 \pm 15 \,^{\circ}\text{C}$ **SAFETY THERMOSTAT** fixed setting, no reset SWITCHING TEMP. $110 + 0/-5 \,^{\circ}\text{C}$

POWER CABLECROSS SECTION

white - code: 11841

MODES

CROSS SECTION $3 \times 0.75 \text{ mm}^2$ LENGTH 1.2 mCABLE GLAND H05VV-F

MODEL		TT-TNTW 300	TT-TNTW 400	TT-TNTW 500	TT-TNTW 600	TT-TNTW 700	TT-TNTW 800	TT-TNTW 900
NOMINAL OUTPUT	W	300	400	500	600	700	800	900
NOMINAL CURRENT	Α	1.3	1.7	2.2	2.6	3.0	3.5	3.9
ELEMENT LENGTH (L) ± 5 mm	mm	395	435	535	585	685	735	835
CODE		11399	11400	11401	11402	11403	11404	11405

ACCESSORIES

Uni Schuko plug with switch and timer



G 6/4" ELECTRIC HEATING ELEMENTS

Output: 2 - 12 kW

Application: hot water storage tanks, thermal stores



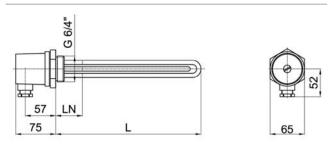
ETT-A Electric Heating Elements

Nickel-plated resistance heating elements without thermostatic head intended for heating of static or flowing heating water or antifreeze fluid in thermal stores or drinking water in hot water storage tanks. These elements are not intended for stainless steel tanks. They are suitable for **drinking water heating** in hot water storage tanks.

They are designed to be installed in a horizontal position so that the element is completely immersed, the cable gland downwards. They are power supplied by a cable (not included in supply) wired to a terminal box or fuse board.

These elements are fitted with neither operating nor safety thermostat.

DIMENSIONS, MODELS



TECHNICAL DATA

HEATING ELEMENT nicker

CONNECTION

HEXAGON WITH G 6/4"

THREAD

POWER SUPPLY 230V o

IP RATING

PROTECTION CLASS BY
EN 61140 ed.2

nickel plated copper
G 6/4" M
nickel plated brass

230V or 400/230V 50 Hz IP 54

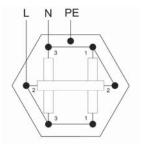
I

MODEL		ETT-A 2.0	ETT-A 3.0	ETT-A 4.5	ETT-A 6.0	ETT-A 7.5	ETT-A 9.0	ETT-A 12.0
NOMINAL OUTPUT	kW	2.0	3.0	4.5	6.0	7.5	9.0	12.0
NOMINAL CURRENT PER ONE PHASE	Α	2.9/8.7*	4.3/13.0*	6.5/19.6*	8.7/26.1*	10.8	13.0	17.4
ELEMENT LENGTH (L)	mm	245	305	370	495	585	680	815
NON-HEATING END LENGTH (LN)	mm	100	100	100	100	100	100	100
CODE		8935	8936	8937	8938	8939	8940	8941

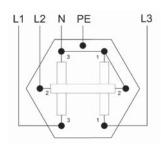
^{* 3}x230V wiring/1x230V wiring

ELECTRIC WIRING

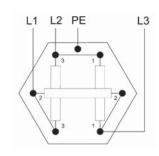
1x230 V - 2 to 6 kW suitable for 2 and 3kW elements only



3x230 V - 2 to 6 kW



3x400 V - 7.5 to 12 kW



G 6/4" ELECTRIC HEATING ELEMENTS

Output: 2 - 12 kW

Application: combination thermal stores



ETT-C Electric Heating Elements

Non-nickel-plated resistance heating elements with a longer non-heating end, without thermostatic head intended for heating of static or flowing heating water or antifreeze fluid in **combination thermal stores with DHW**. They are not intended for hot water storage tanks! These elements are not intended for stainless steel tanks.

They are designed to be installed in a horizontal position so that the element is completely immersed, the cable gland downwards. They are power supplied by a cable (not included in supply) wired to a terminal box or fuse board.

These elements are fitted with neither operating nor safety thermostat.

TECHNICAL DATA

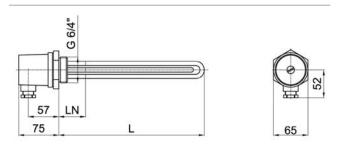
HEATING ELEMENT CONNECTION
HEXAGON WITH G 6/4"
THREAD
POWER SUPPLY 2
IP RATING
PROTECTION CLASS BY
EN 61140 ed.2

copper - no surface finish G 6/4" M nickel plated brass

230 V or 400/230V 50 Hz IP 54

- 1

DIMENSIONS, MODELS



The elements feature a longer non-heating end (dimension LN) that permits their use for Regulus Thermal Stores with DHW.

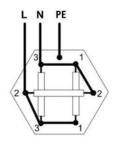
MODEL		ETT-C 2.0	ETT-C 3.0	ETT-C 5.0	ETT-C 6.0	ETT-C 7.5	ETT-C 8.2	ETT-C 9.0	ETT-C 12.0
NOMINAL OUTPUT	kW	2.0	3.0	5.0	6.0	7.5	8.2	9.0	12.0
NOMINAL CURRENT PER ONE PHASE	Α	2,9/8,7	4,3/13,0	7,3/21,8	8.7/26.1*	10.8	11.8	13.0	17.4
ELEMENT LENGTH (L)	mm	310	370	500	555	635	700	755	955
NON-HEATING END LENGTH (LN)	mm	180	180	180	180	180	180	180	180
CODE		14519	8902	14359	8897	9618	14501	12272	12273

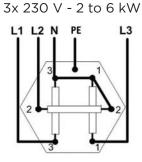
^{* 3}x230V wiring/1x230V wiring

ELECTRIC WIRING

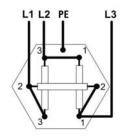
1/N/PE AC 230V or 3/N/PE AC 400/230V:

1x 230 V - 2 to 6 kW





3x 400 V - 7.5 to 12 kW



G 6/4" ELECTRIC HEATING ELEMENTS with thermostatic head and el. plug

Output: 1.2 - 3 kW

Application: hot water storage tanks, combination thermal stores



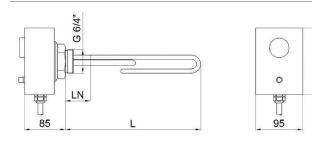
ETT-M Electric Heating Elements

Nickel-plated resistance heating elements with a longer non-heating end, with **thermostatic head** intended for heating of static heating water or antifreeze fluid in **combination thermal stores with DHW** or for drinking water heating in **hot water storage tanks**. These elements are not intended for stainless steel tanks.

They are designed to be installed in a horizontal position so that the element is completely immersed, the cable gland downwards. The power supply cable is fitted with **Uni Schuko plug**.

The elements feature a longer non-heating end (dimension LN) that permits their use for combination thermal stores.

DIMENSIONS, MODELS



MODEL		ETT-M 1.2	ETT-M 2.0	ETT-M 2.4	ETT-M 3.0
NOMINAL OUTPUT	kW	1.2	2.0	2.4	3.0
NOMINAL CURRENT	Α	5.2	8.7	10.4	13.0
ELEMENT LENGTH (L)	mm	300	350	420	450
NON-HEATING END LENGTH (LN)	mm	180	180	180	180
CODE		15166	15167	15168	15169

TECHNICAL DATA

HEATING ELEMENT
CONNECTION
HEXAGON WITH G 6/4"
THREAD
CASE
POWER SUPPLY
IP RATING
PROTECTION CLASS BY
EN 61140 ed.2

OPERATING THERMOSTAT

SWITCH-OVER CONTACT TEMPERATURE ADJUSTMENT RANGE TEMPERATURE ADJUSTMENT METHOD SWITCHING DIFFERENCE

LOWER LIMIT

UPPER LIMIT

SAFETY THERMOSTAT

SWITCHING TEMP.

RESET

POWER CABLE

CROSS SECTION LENGTH CABLE GLAND nickel plated copper G 6/4" M

nickel plated brass

PC, flame rating UL94-5V 230V 50 Hz IP 40

ı

capillary type, adjustable

16 A

from 0 \pm 5 °C to 90 \pm 3 °C

rotating knob

5 ± 1.5 °C about 15 °C - frost protection cca 60 °C

capillary type, fixed setting

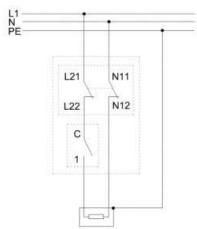
99 +0/-10 °C

manual, after temperature drops below 40 °C

> 3× 1.5 mm² 3 m Pg11

ELECTRIC WIRING

1/N/PE AC 230V



G 6/4" ELECTRIC HEATING ELEMENTS with switch and safety thermostat, for CSE SOL

2 - 3 kW Output:

Application: hot water storage tanks, combination thermal stores

ETT-N Electric Heating Elements

Nickel-plated resistance heating elements with a longer non-heating end, with thermostatic head intended for heating of static heating water or antifreeze fluid in combination thermal stores with DHW or for drinking water heating in hot water storage tanks. These elements are not intended for stainless steel tanks.

They are designed to be installed in a horizontal position so that the element is completely immersed, the cable gland downwards.

They are supplied from a dedicated power socket integrated in the CSE SOL solar pump station and fitted with a power switch.

The elements feature a longer non-heating end (dimension LN) that permits their use for combination thermal stores.

TECHNICAL DATA

HEATING FLEMENT nickel plated copper CONNECTION G 6/4" M HEXAGON WITH G 6/4" nickel plated brass THREAD CASE PC, flame rating UL94-5V **POWER SUPPLY** 230V 50 Hz IP 40 IP RATING

PROTECTION CLASS BY EN 61140 ed.2

SAFETY THERMOSTAT SWITCHING TEMP.

RESET

POWER CABLE CROSS SECTION

LENGTH CABLE GLAND

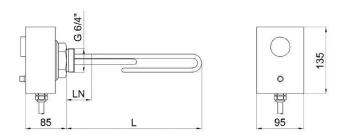
capillary type, fixed setting

99 +0/-10 °C

manual, after temperature drops below 40 °C

> 3× 1.5 mm² 5 m Pg11

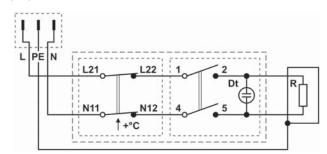
DIMENSIONS, MODELS



MODEL		ETT-N 2.0	ETT-N 3.0	
NOMINAL OUTPUT	kW	2.0	3.0	
NOMINAL CURRENT	Α	8.7	13.0	
ELEMENT LENGTH (L)	mm	350	450	
NON-HEATING END LENGTH (LN)	mm	180	180	
CODE		16942	16943	

ELECTRIC WIRING

1/N/PE AC 230V



G 6/4" ELECTRIC HEATING ELEMENTS with thermostatic head and contactor

2 - 3 kW Output:

Application: hot water storage tanks, thermal stores



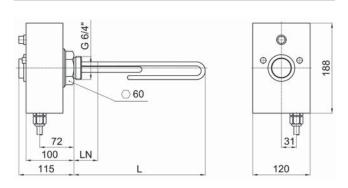
ETT-D2 Electric Heating Elements

Nickel-plated resistance heating elements with a thermostatic head and contactor, intended for heating of static heating water or antifreeze fluid in thermal stores or for drinking water heating in hot water storage tanks. These elements are not intended for stainless steel tanks. They are suitable for drinking water heating in hot water storage tanks.

They are designed to be installed in a horizontal position so that the element is completely immersed, the cable gland downwards. They are power supplied by a 5-core cable wired to a terminal box or fuse board.

The heating element features one input for a Ripple control signal and one for master heating system controller.

DIMENSIONS, MODELS



MODEL		ETT-D2 2.0	3.0
NOMINAL OUTPUT	kW	2.0	3.0
NOMINAL CURRENT	Α	8.7	13.0
ELEMENT LENGTH (L)	mm	315	370
NON-HEATING END LENGTH (LN)	mm	100	100
CODE		19703	19710

TECHNICAL DATA

HEATING ELEMENT nickel plated copper CONNECTION G 6/4" M HEXAGON WITH G 6/4" **THREAD** CASE aluminium alloy **POWER SUPPLY** 230V 50 Hz IP RATING IP 54 PROTECTION CLASS BY EN 61140 ed.2

OPERATING THERMOSTAT

SWITCH-OVER CONTACT TEMPERATURE ADJUSTMENT RANGE TEMPERATURE ADJUSTMENT METHOD SWITCHING DIFFERENCE LOWER LIMIT

UPPER LIMIT

SAFETY THERMOSTAT

SWITCHING TEMP.

RESET

CONTACTOR

COIL VOLTAGE **FREQUENCY**

nickel plated brass

capillary type, adjustable

16 A

from 0 \pm 5 °C to 90 \pm 3 °C

rotating knob

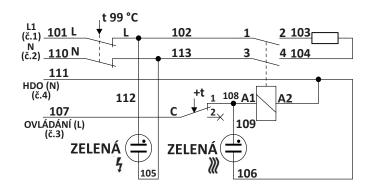
5 ± 1.5 °C about 15 °C - frost protection cca 60 °C - for HW storage tanks

capillary type, fixed setting

99 +0/-10 °C manual, after temperature drops below 40 °C

AC1: 20 A / 690 V, 1Z AC 220 - 240 V 50 Hz

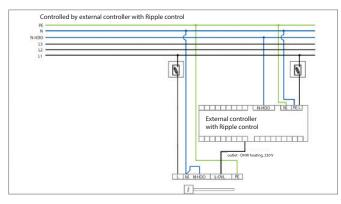
1/N/PE AC 230V

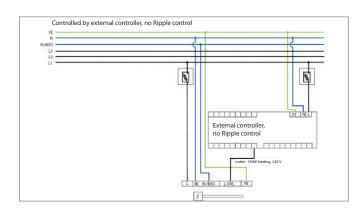


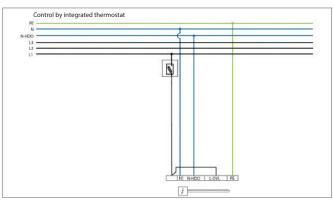
POWER CABLE

CROSS SECTION	5× 1.5 mm ²
LENGTH	2 m
CABLE GLAND	Pg11

WIRING EXAMPLES









G 6/4" ELECTRIC HEATING ELEMENTSwith thermostatic head and contactor

Output: 3 - 4.5 kW

Application: hot water storage tanks, thermal stores

(heated from PV systems)

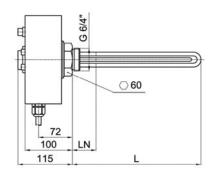
ETT-F Electric Heating Elements

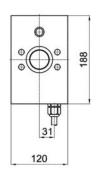
Nickel-plated resistance heating elements with a thermostatic head and contactor, intended for heating of static heating water or antifreeze fluid in thermal stores or for drinking water heating in hot water storage tanks. A heating element designed to use electricity from PV panels.

They are designed to be installed in a horizontal position so that the element is completely immersed, the cable gland downwards. They are power supplied by a 7-core cable wired to a terminal box or fuse board.

The heating element features one input for a Ripple control signal and one for master heating system controller.

DIMENSIONS, MODELS





MODEL		ETT-F 3	ETT-F 4.5
NOMINAL OUTPUT	kW	3.0	4.5
NOMINAL CURRENT	Α	4.3	6.5
ELEMENT LENGTH (L)	mm	365	463
NON-HEATING END LENGTH (LN)	mm	180	180
CODE		16250	12357



TECHNICAL DATA

HEATING ELEMENT
CONNECTION
HEXAGON WITH G 6/4"
THREAD
CASE
POWER SUPPLY
IP RATING

PROTECTION CLASS BY EN 61140 ed.2

OPERATING THERMOSTAT

SWITCH-OVER CONTACT TEMPERATURE ADJUSTMENT RANGE TEMPERATURE ADJUSTMENT METHOD SWITCHING DIFFERENCE

LOWER LIMIT

UPPER LIMIT

SAFETY THERMOSTAT

SWITCHING TEMP.

RESET

CONTACTOR

COIL VOLTAGE FREQUENCY

nickel plated copper G 6/4" M nickel plated brass

aluminlum alloy 230V 50 Hz IP 54

- 1

capillary type, adjustable

16 A

from 0 \pm 5 °C to 90 \pm 3 °C

rotating knob

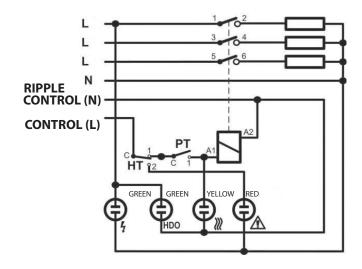
5 ± 1.5 °C about 15 °C - frost protection about 60 °C - for HW storage tanks

capillary type, fixed setting

99 +0/-6 °C manual, after temperature drops below 50 °C

AC1: 20 A / 690 V, 1Z AC 220 - 240 V 50 Hz

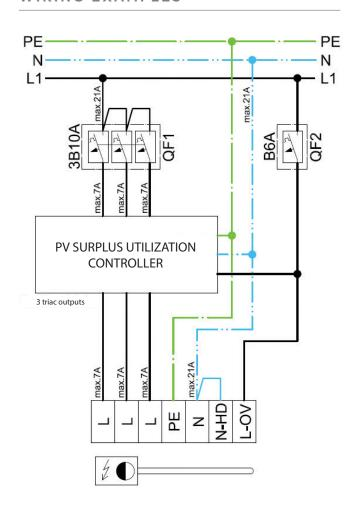
1/N/PE AC 230V




POWER CABLE

CROSS SECTION	7× 2.5 mm
LENGTH	2 m
CABLE GLAND	Pg11

WIRING EXAMPLES





G 6/4" ELECTRIC HEATING ELEMENTS with thermostatic head and contactor

Output: 2 - 9 kW

Application: hot water storage tanks, thermal stores



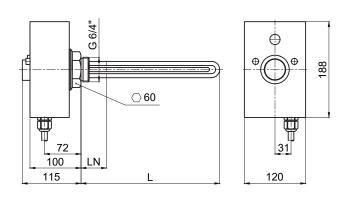
ETT-P Electric Heating Elements

Nickel-plated resistance heating elements with a thermostatic head and contactor, intended for heating of static heating water or antifreeze fluid in thermal stores or for drinking water heating in hot water storage tanks. These elements are not intended for stainless steel tanks. They are suitable for drinking water heating in hot water storage tanks.

They are designed to be installed in a horizontal position so that the element is completely immersed, the cable gland downwards. They are power supplied by a 7-core cable wired to a terminal box or fuse board.

The heating element features one input for a Ripple control signal and one for master heating system controller.

DIMENSIONS, MODELS



TECHNICAL DATA

HEATING ELEMENT nickel plated copper
CONNECTION G 6/4" M
HEXAGON WITH G 6/4" nickel plated brass
THREAD
POWER SUPPLY 400/230V 50 Hz
IP RATING IP 54
PROTECTION CLASS BY I
EN 61140 ed.2

OPERATING THERMOSTAT

SWITCH-OVER CONTACT
TEMPERATURE
ADJUSTMENT RANGE
TEMPERATURE
ADJUSTMENT METHOD
SWITCHING DIFFERENCE

LOWER LIMIT

UPPER LIMIT

SAFETY THERMOSTAT

SWITCHING TEMP.

RESET

CONTACTOR

COIL VOLTAGE FREQUENCY capillary type, adjustable

16 A

from 0 ± 5 °C to 90 ± 3 °C

rotating knob

5 ± 1.5 °C
about 15 °C
- frost protection
about 60 °C
- for HW storage tanks

capillary type, fixed setting

99 +0/-6 °C manual. after temperature

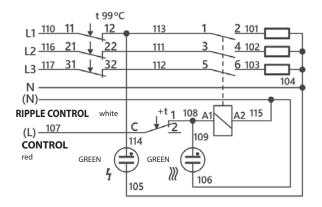
drops below 80 °C

AC1: 20 A / 690 V, 1Z AC 220 - 240 V 50 Hz

MODEL		ETT-P 2.0	ETT-P 3.0	ETT-P 4.5	ETT-P 6.0	ETT-P 7.5	ETT-P 8.2	ETT-P 9.0
NOMINAL OUTPUT	kW	2.0	3.0	4.5	6.0	7.5	8.2	9.0
NOMINAL CURRENT	Α	2.9	4.3	6.5	8.7	10.8	11.9	13.0
ELEMENT LENGTH (L)	mm	310	370	500	555	635	700	755
NON-HEATING END LENGTH (LN)	mm	180	180	180	180	180	180	180
CODE		19041	19043	18915	18386	19045	19042	19044

3/N/PE AC 400/230V

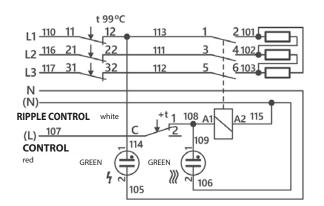
2-6 kW



POWER CABLE

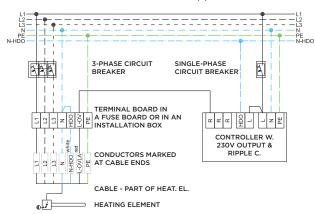
CROSS SECTION 7× 1.5 mm² LENGTH 2 m CABLE GLAND Pg11

7,5 - 9 kW

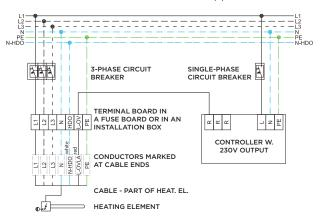


WIRING EXAMPLES

Control via external controller with Ripple control

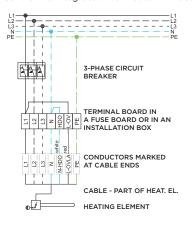


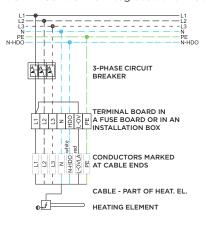
Control via external controller without Ripple control



Control via integrated thermostat without Ripple control

Control via integrated thermostat with Ripple control







element is heating ✓ - Heating

element is OK, power supplied and ready for

M 48x2 ELECTRIC HEATING ELEMENTS

2 - 9 kW Output:

Application: electric boilers



ETT-B Electric Heating Elements

Non-nickel-plated resistance heating elements without thermostatic head intended for heating of static or flowing heating water or antifreeze fluid in electric boilers. These elements are not intended for stainless steel tanks.

They are designed to be installed in a horizontal position so that the element is completely immersed, the cable gland downwards. They are power supplied by a cable (not included in supply) wired to a terminal box or fuse board.

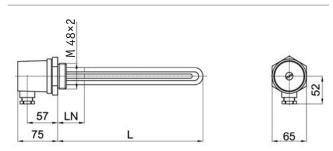
These elements are fitted with neither operating nor safety thermostat.

TECHNICAL DATA

HEATING ELEMENT CONNECTION HEXAGON WITH G 6/4" THREAD **POWER SUPPLY** IP RATING PROTECTION CLASS BY EN 61140 ed.2

copper - no surface finish M 48×2 M nickel plated brass 230 V or 400/230V 50 Hz IP 54

DIMENSIONS, MODELS



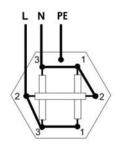
MODEL		ETT-B 2.0	ETT-B 3.0	ETT-B 4.5	ETT-B 6.0	ETT-B 7.5	ETT-B 9.0
NOMINAL OUTPUT	kW	2.0	3.0	4.5	6.0	7.5	9.0
NOMINAL CURRENT PER ONE PHASE	Α	2.9/8.7*	4.3/13.0*	6.5/19.6*	8.7/26.1*	10.8	13
ELEMENT LENGTH (L)	mm	178	240	333	428	520	615
NON-HEATING END LENGTH (LN)	mm	45	45	45	45	45	45
CODE		4973	4972	4971	4970	4969	16950

^{* 3}x230V wiring/1x230V wiring

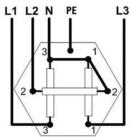
ELECTRIC WIRING

1/N/PE AC 230V or 3/N/PE AC 400/230V:

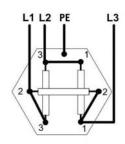
230 V - 2 and 3 kW



3× 230 V - 2 to 6 kW



3× 400 V -7.5 and 9 kW



Max. length of heating elements in HW storage tanks and thermal stores

HW tank type	Max. heat- ing element length in a connec- tion [mm]	Number of connec- tions for heating elements	Max. heating element length in a flange [mm]	Flange codes
HOT WATER TANK	(S			
R0BC 200	500	1	500	17199
ROBC 300	500	1	500	17199
ROBC 400	635	1	585	17432
ROBC 500	680	1	680	17432
ROBC 750	815	1	815	17428
R0BC 1000	815	1	815	17428
R0BC 1500	815	1	815	17435
R0BC 2000	815	1	815	17435
ROBC 2500	815	1	815	17435
R0BC 3000	815	1	815	17435
RBC 200 HP	500	1	370	17434
RBC 300 HP	500	1	370	17434
RBC 300 HP 3.2V	500	1	370	17432
RBC 400 HP	635	1	470	17434
RBC 500 HP	680	1	500	17434
RBC 750 HP	815	1	635	17428
RBC 1000 HP	-	0	635	17428
RBC 1500 HP	-	0	815	17435
RBC, R2BC 200	500	1	370	17199
RBC, R2BC 300	500	1	370	17199
RBC, R2BC 400	635	1	470	17432
RBC, R2BC 500	680	1	500	17432
RBC, R2BC 750	815	1	635	17433
RBC, R2BC 1000	815	1	635	17433
RBC, R2BC 1500	815	1	815	17435
RBC, R2BC 2000	815	1	815	17435
RBC, R2BC 2500	815	1	815	17435
RBC, R2BC 3000	815	1	815	17436
RxDC 160	500	1	-	-
RxDC 200	500	1	-	-
RxDC 250	500	1	-	-
RxDC 300	500	1	370	12707
RGC 120	370	1	-	-
RGC 170	500	1	-	-
NBC 170 HP	-	0	-	-
HSK 220 TV	-	0	-	-

Thermal store type	Max. heating element length in a connection [mm]	Number of connections for heating elements
THERMAL STORE	S WITH DHW	
DUO 390/130 x	500	3 ¹⁾
DUO 600/200 x	500	3 ¹⁾
DUO 750/200 x	635	31)
DUO 1000/200 x	700	3 ¹⁾
DUO 1700/200 x	955	3 ¹⁾
HSK 350 K P-B	-	0
HSK 390 x	555	3 ¹⁾
HSK 400 x	555	3 ¹⁾
HSK 600 x	555	3 ¹⁾
HSK 750 x	700	31)
HSK 1000 x	755	3 ¹⁾
HSK 1700 x	955	31)

Thermal store type	Max. heat- ing element	Number of connections
type	length in	for heating
	a connec-	elements
	tion [mm]	
THERMAL STORES		
PSWF 300 N+	635	3
PSWF 500 N+	680	3
PSWF 800 N+	755	3
PSWF 1000 N+	755	3
PSWF 1500 N+	955	3
PSWF 2000 N+	955	3
PS 600 ES+	700	O ²⁾
PS 900 ES+	815	O ²⁾
PS 1100 ES+	815	O ²⁾
PS 500 E+	680	1
PS 750 E+	755	1
PS 1000 E+	815	1
PS 1100 E+	815	1
PS 1250 E+	955	1
PS 80 Z	585	1
PS 100 IZ	500	2
PS 200 IZ	500	2
PS 200 N+	500	5
PS, PS2F 300 N+	635	5
PS 400 N+	635	5
PS 500 Nx,	680	5 ³⁾
PS2F 500 N+	000	
PS 600 N+	700	5
PS 700 N+	755	5
PS, PS2F 800 N+	815	5
PS 900 N+	815	5
PS 1000 Nx,	815	5 ³⁾
PS2F 1000 N+		
PS 1100 N+	815	5
PS 1500 Nx,	955	5 ³⁾
PS2F 1500 N+		
PS 2000 Nx, PS2F 2000 N+	955	5 ³⁾
	955	5 ³⁾
PSxx 3000 N25		5 ³⁾
PSxx 4000 N25	955	
PSxx 5000 N25	955	5 ³⁾
PS 400 K+	680	5
PS 500 K+	700	5
PS 600 K+	755	5 5
PS 700 K+	815	
PS 900 K+	815	5 5
PS 1100 K+	955	ა

 $^{^{\}mbox{\tiny 1)}}$ - P and PV types have an extra 4th connection for a PV element

²⁾ - if any heat source is connected, no heating element can be installed (the thermal store has only 2 connections for heat sources)

 $^{^{\}mbox{\scriptsize 3)}}$ - when installing heating element to N25 thermal stores, a reduction G 2,5" M x G 6/4" F is necessary

Product code overview

The following table brings a basic overview of the heating elements available. Depending on the desired application, output and features of the heating element, the code can be identified in the table together with the page containing detailed information.

G 1/2" Electric Heating Elements for heated towel rails

		Output	[W]											
Thermostats	El. connection	200	300	400	500	600	700	800	900	1000	1200	1350	Series	Page
none	3m twisted cable with plug	11950	7145	7146	7585	7586	7587	7147	7148	7590	7591	8402	Z-ZT	4
none	3m twisted cable with plug&switch	-	13426	13427	13428	13429	13430	13431	13432	13433	13434	13435	Z-ZTV	5
plug-in ones	3m twisted cable with plug	-	7573	7574	7575	7576	7577	7578	7579	7580	7581	8597	Z-SKVT	6
plug-in ones with timer	3m twisted cable with plug	-	8841	8842	8843	8844	8845	8846	8847	8848	8849	8850	Z-SKVT-T	7
integrated electronic ones with display and timer	1.2m cable, loose end	-	11399	11400	11401	11402	11403	11404	11405	-	-	-	TT-TNTW	8

G 6/4" Electric Heating Elements for thermal stores and hot water storage tanks

			Outpu	t [kW]											
Thermostats	Application	El. connection	1.2	2	2.4	3	4.5	5	6	7.5	8.2	9	12	Series	Page
	hot water storage tanks,	3x 230 V (1x 230 V), no cable	-	8935	-	8936	8937	-	8938	-	-	-	-	ETT-A	10
	thermal stores	3x 400 V, no cable	-	-	-	-	-	-	-	8939	-	8940	8941		
none	thermal stores	3x 230 V (1x 230 V), no cable	-	14519	-	8902	-	14359	8897	-	-	-	-	ETT-C	11
		3x 400 V, no cable	-	-	-	-	-	-	-	9618	14501	12272	12273		
operating and hot wa	hot water	1x 230 V 3m cable with plug	15166	15167	15168	15169	-	-	-	-	-	-	-	ETT-M	12
safety ones in plastic head	storage tanks, thermal stores	1x 230 V, 5m cable with terminal, for CSE SOL		-	16942		16943	-	-	-	-	-	-	ETT-N	13
	hot water storage tanks,	1x 230 V 2m cable, loose endí	-	11783	-	11784	-	-	-	-	-	-	-	ETT-D	14
operating and safety ones in aluminium head, contactor		1x 230 V 2m cable, loose end, for PV source	-	-	-	16250	12357			-	-		-	ETT-F	16
	thermal stores	3x 230 V 2m cable, loose end	-	19041	-	19043	-	18915	18386	-	-	-	-	ETT-P	18
		3x 400 V 2m cable, loose end	-	-	-	-	-	-	-	19045	19042	19044	-	E11-P	18

M 48x2 Electric Heating Elements for electric boilers

Thermostats	Application	El. connection	2	3	4.5	6	7.5	9	Series	Page
none	electric boilers	3x 230 V (1x 230 V), no cable	4973	4972	4971	4970	-	-	ETT-B	20
	electric bollers	3x 400 V, no cable	-	-	-	-	4969	13431	EII-B	20

TAILOR MADE ELECTRIC HEATING ELEMENTS.

Various types of electric heating elements can be designed and manufactured on your request.

Please kindly send your requests to: poptavky@regulus.cz

EXAMPLES



Heating elements with thermostat for heated towel rails



Coiled tubular heating element for air heating




Angled heating element



Ceramic heating element



Printed cylindrical heating element



Printed flat heating element



Infrared heater system



Heater belt for mini-breweries



Ceramic heater belt



Heating elements for hot air heat exchanger